

Technical Data Sheet Chip LED with Right Angle Resin

27-21/T1D-ANPHY/3C

Features

- Package in 8mm tape on 7" diameter reel.
- Compatible with automatic placement equipment.
- Compatible with infrared and vapor phase reflow solder process.
- Mono-color type.
- Pb-free.
- The product itself will remain within RoHS compliant version.

Descriptions


- The 27-21 SMD LED is much smaller than lead frame type components, thus enable smaller board size, higher packing density, reduced storage space and finally smaller equipment to be obtained.
- Besides, lightweight makes them ideal for miniature applications. etc.

Applications

- Backlighting in dashboard and switch.
- Telecommunication: indicator and backlighting in telephone and fax.
- Flat backlight for LCD, switch and symbol.
- General use.

Device Selection Guide

Part No.	Chip	Emitted Color	Resin Color	
rait No.	Material	Emitted Color		
27-21/T1D-ANPHY/3C	InGaN	Pure White	Yellow Diffused	



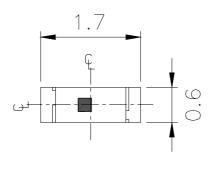
Everlight Electronics Co., Ltd. http://www.everlight.com Rev.2 Page: 1 of 12

Device No.: DSE-0002240 Prepared date: 7th-Sep.-2009 Prepared by:Zhang Jiang

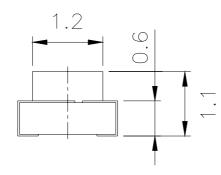


27-21/T1D-ANPHY/3C

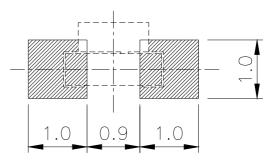
Package Outline Dimensions

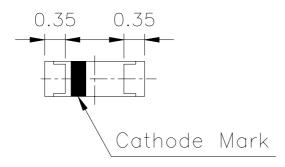












Note: The tolerances unless mentioned is ± 0.1 mm,Unit = mm.

Everlight Electronics Co., Ltd.

Device No.: DSE-0002240

Prepared date:7th-Sep.-2009

http://www.everlight.com

Rev.2

Page: 2 of 12



27-21/T1D-ANPHY/3C

Absolute Maximum Ratings (Ta=25°C)

Parameter	Symbol	Rating	Unit	
Reverse Voltage	V_R	5	V	
Forward Current	I_{F}	25	mA	
Peak Forward Current (Duty 1/10 @1KHz)	I_{FP}	100	mA	
Power Dissipation	Pd	95	mW	
Electrostatic Discharge(HBM)	ESD	150	V	
Operating Temperature	Topr	-40 ~ +85	$^{\circ}$ C	
Storage Temperature	Tstg	-40 ~ +90	°C	
Soldering Temperature	Tsol	Reflow Soldering : 260°C for 10sec. Hand Soldering : 350°C for 3 sec.		

Electro-Optical Characteristics (Ta=25°C)

Parameter	Symbol	Min.	Тур.	Max.	Unit	Condition	
Luminous Intensity	$I_{\rm v}$	28.5		72.0	mcd		
Viewing Angle	2 \theta 1/2		140		deg	I _F =5mA	
Forward Voltage	V_{F}	2.70		3.15	V		
Reverse Current	I_R			50	μ A	V _R =5V	

Notes:

1.Tolerance of Luminous Intensity ±11%

2.Tolerance of Forward Voltage ±0.1V

Everlight Electronics Co., Ltd. http://www.everlight.com Rev.2 Page: 3 of 12

Device No.: DSE-0002240 Prepared date:7th-Sep.-2009 Prepared by:Zhang Jiang



27-21/T1D-ANPHY/3C

Bin Range Of Luminous Intensity

Bin Code	Min.	Max.	Unit	Condition
N	28.5	45.0	1	T 6 A
P	45.0	72.0	mcd	$I_F=5mA$

Bin Range Of Forward Voltage

Groups	Bin	Min	Max	Unit	Condition
Н	15	2.70	2.85		I _F =5mA
	16	2.85	3.00	V	
	17	3.00	3.15		

Notes:

1.Tolerance of Luminous Intensity ±11%

2.Tolerance of Forward Voltage ±0.1V

Everlight Electronics Co., Ltd. Device No.: DSE-0002240

http://www.everlight.com

Prepared by: Zhang Jiang

Page: 4 of 12

Prepared date:7th-Sep.-2009

Rev.2



27-21/T1D-ANPHY/3C

Chromaticity Coordinates Specifications for Bin Grading

Groups	Bin Code	CIE_x	CIE_y	Condition
		0.274	0.226	
	1	0.274	0.258	
	1	0.294	0.286	
		0.294	0.254	
		0.274	0.258	
	2	0.274	0.291	
	2	0.294	0.319	
		0.294	0.286	
		0.294	0.254	
	3	0.294	0.286	
		0.314	0.315	
		0.314	0.282	I —5 A
A	4	0.294	0.286	$I_F=5mA$
		0.294	0.319	
		0.314	0.347	
		0.314	0.315	
	5	0.314	0.282	
		0.314	0.315	
		0.334	0.343	
		0.334	0.311	
	6	0.314	0.315	
		0.314	0.347	
		0.334	0.376	
		0.334	0.343	

Notes:

- 1.The C.I.E. 1931 chromaticity diagram (Tolerance ± 0.01).
- 2. The products are sensitive to static electricity and care must be fully taken when handling products.

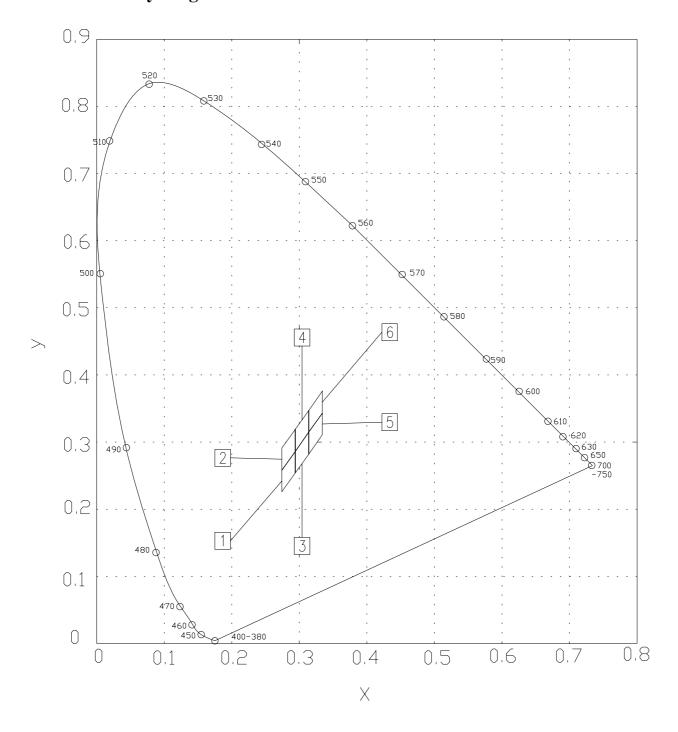
Everlight Electronics Co., Ltd. http://www.everlight.com Rev.2 Page: 5 of 12

Device No.: DSE-0002240 Prepared date:7th-Sep.-2009 Prepared by:Zhang Jiang



27-21/T1D-ANPHY/3C

CIE Chromaticity Diagram

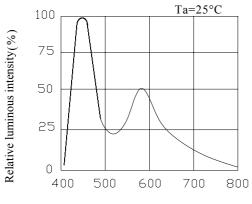




27-21/T1D-ANPHY/3C

Typical Electro-Optical Characteristics Curves

Spectrum Distribution



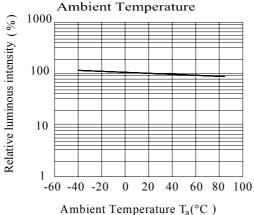
Wavelength $\lambda(nm)$

Forward Current vs.
Forward Voltage
Ta=25°C

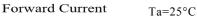
(Vm) 40
25
20
20
20
30
3.4
3.8
4.2
4.5

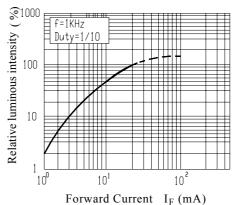
Forward Voltage $V_F(V)$

Luminous Intensity vs.

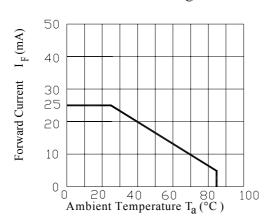


Luminous Intensity vs

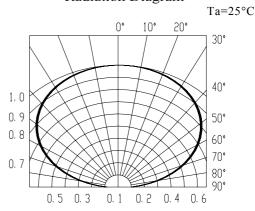




Forward Current Derating Curve



Radiation Diagram



Everlight Electronics Co., Ltd. http://www.everlight.com Rev.2 Page: 7 of 12

Device No.: DSE-0002240 Prepared date:7th-Sep.-2009 Prepared by:Zhang Jiang



27-21/T1D-ANPHY/3C

Label explanation

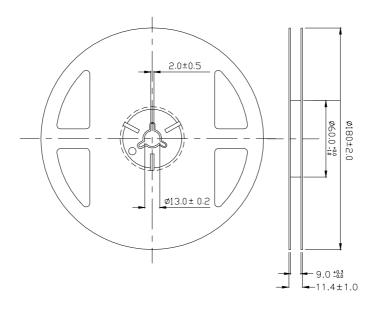
CAT: Luminous Intensity Rank

HUE: Chromaticity Coordinates

REF: Forward Voltage Rank



Reel Dimensions



Note: The tolerances unless mentioned is ± 0.1 mm, Unit = mm

Everlight Electronics Co., Ltd.

Device No.: DSE-0002240

http://www.everlight.com

Prepared date:7th-Sep.-2009

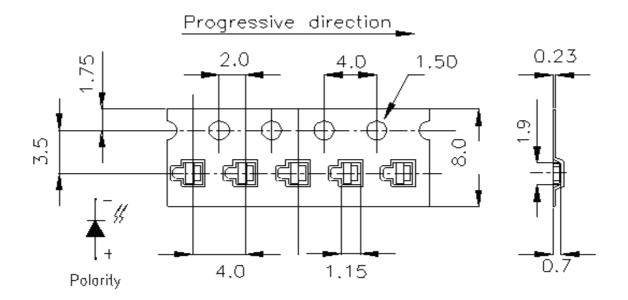
Rev.2

Page: 8 of 12



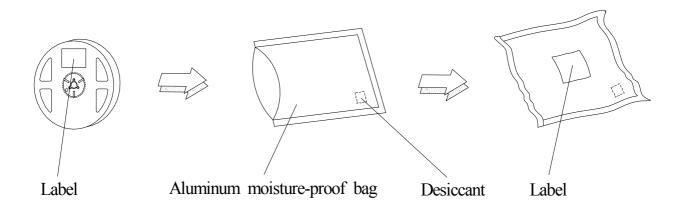
27-21/T1D-ANPHY/3C

Carrier Tape Dimensions: Loaded quantity 3000 PCS per reel



Note: The tolerances unless mentioned is ± 0.1 mm, Unit = mm

Moisture Resistant Packaging



Everlight Electronics Co., Ltd.

Device No.: DSE-0002240

http://www.everlight.com

Prepared date:7th-Sep.-2009

Rev.2

Page: 9 of 12



27-21/T1D-ANPHY/3C

Reliability Test Items And Conditions

The reliability of products shall be satisfied with items listed below.

Confidence level: 90%

LTPD: 10%

No.	Items	Test Condition	Test Hours/Cycles	Sample Size	Ac/Re
1	Reflow Soldering	Temp. : 260°C±5°C Min. 5sec.	6 Min.	22 PCS.	0/1
2	Temperature Cycle	$H: +100^{\circ}\mathbb{C}$ 15min $\int 5 \min$ $L: -40^{\circ}\mathbb{C}$ 15min	300 Cycles	22 PCS.	0/1
3	Thermal Shock	H:+100°C 5min ∫ 10 sec L:-10°C 5min	300 Cycles	22 PCS.	0/1
4	High Temperature Storage	Temp. : 100°C	1000 Hrs.	22 PCS.	0/1
5	Low Temperature Storage	Temp. : -40°℃	1000 Hrs.	22 PCS.	0/1
6	DC Operating Life	$I_F = 20 \text{ mA}$	1000 Hrs.	22 PCS.	0/1
7	High Temperature / High Humidity	85°C / 85%RH	1000 Hrs.	22 PCS.	0/1

Everlight Electronics Co., Ltd.

Device No. : DSE-0002240

http://www.everlight.com

Prepared date:7th-Sep.-2009

Rev.2

Page: 10 of 12



27-21/T1D-ANPHY/3C

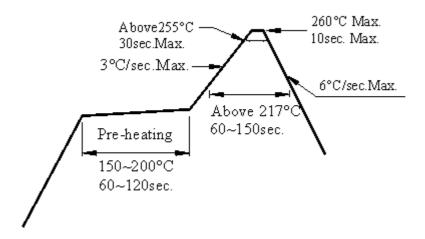
Precautions For Use

1. Over-current-proof

Customer must apply resistors for protection, otherwise slight voltage shift will cause big current change (Burn out will happen).

- 2. Storage
- 2.1 Do not open moisture proof bag before the products are ready to use.
- 2.2 Before opening the package: The LEDs should be kept at 30℃ or less and 90%RH or less.
- 2.3 After opening the package: The LED's floor life is 1 year under 30°C or less and 60% RH or less. If unused LEDs remain, it should be stored in moisture proof packages.
- 2.4 If the moisture absorbent material (silica gel) has faded away or the LEDs have exceeded the storage time, baking treatment should be performed using the following conditions.

 Baking treatment: 60±5°C for 24 hours.
- 3. Soldering Condition
 - 3.1 Pb-free solder temperature profile



- 3.2 Reflow soldering should not be done more than two times.
- 3.3 When soldering, do not put stress on the LEDs during heating.
- 3.4 After soldering, do not warp the circuit board.

Everlight Electronics Co., Ltd. http://www.everlight.com Rev.2 Page: 11 of 12

Device No.: DSE-0002240 Prepared date:7th-Sep.-2009 Prepared by:Zhang Jiang



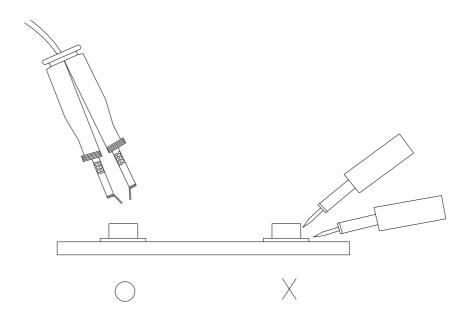
27-21/T1D-ANPHY/3C

4. Soldering Iron

Each terminal is to go to the tip of soldering iron temperature less than 350°C for 3 seconds within once in less than the soldering iron capacity 25W. Leave two seconds and more intervals, and do soldering of each terminal. Be careful because the damage of the product is often started at the time of the hand solder.

5.Repairing

Repair should not be done after the LEDs have been soldered. When repairing is unavoidable, a double-head soldering iron should be used (as below figure). It should be confirmed beforehand whether the characteristics of the LEDs will or will not be damaged by repairing.



EVERLIGHT ELECTRONICS CO., LTD.

Office: No 25, Lane 76, Sec 3, Chung Yang Rd, Tucheng, Taipei 236, Taiwan, R.O.C Tel: 886-2-2267-2000, 2267-9936 Fax: 886-2267-6244, 2267-6189, 2267-6306 http://www.everlight.com

Everlight Electronics Co., Ltd. http://www.everlight.com Rev.2 Page: 12 of 12

Device No.: DSE-0002240 Prepared date:7th-Sep.-2009 Prepared by:Zhang Jiang